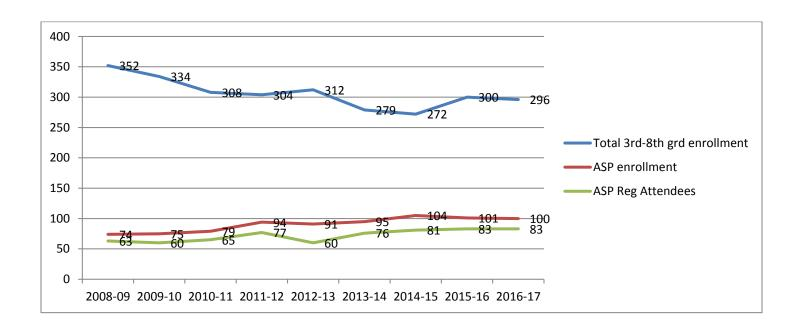
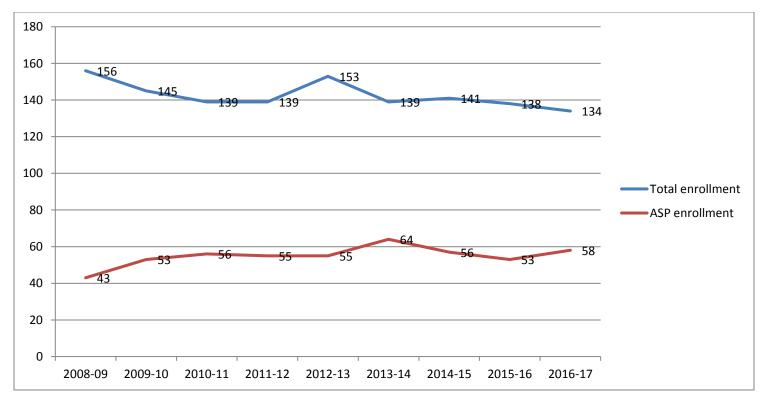
## School and After-School Enrollment and Regular Attendee Comparison and Longevity Report

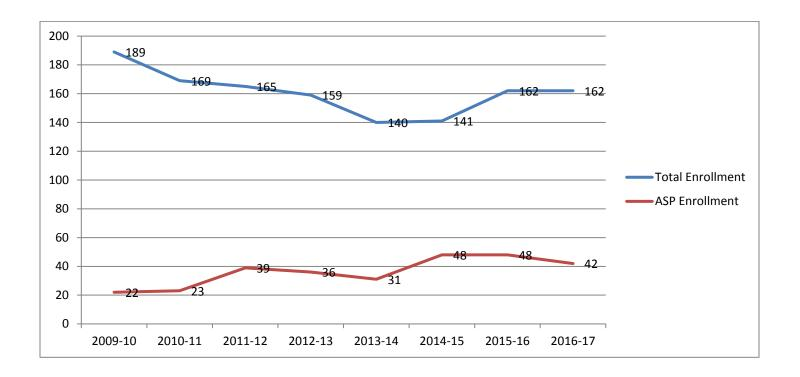


## 3<sup>rd</sup> through 5<sup>th</sup> grade Enrollment Numbers



During this past school year (2016-17) our Cardinal After-School Program serviced  $\underline{43\%}$  of the total  $3^{rd} - 5^{th}$  grade enrollment! This is an increase of 5% compared to last year (38%).

## 6<sup>th</sup> – 8<sup>th</sup> grade Enrollment Numbers



During this past school year (2016-17) our Cardinal After-School Program serviced  $\underline{25\%}$  of the total  $6^{TH} - 8^{TH}$  grade enrollment. Decrease of 4% from last year (30%).

Average percent of 6<sup>th</sup> – 8<sup>th</sup> grade students who are enrolled in our Cardinal ASP through the past 8 years: 23%

<sup>\*</sup>Data collected for 9 nine years even though our Cardinal After-School Program has been in existence for 10 years.